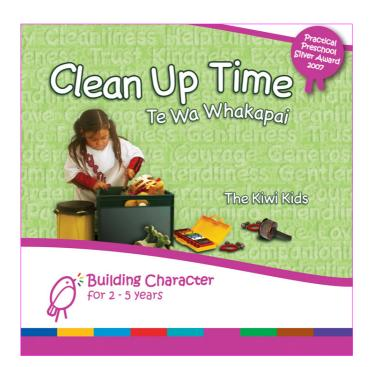




Clean Up Time



Activity Notes







Clean Up Time is the winner of the Practical Preschool Silver Award, 2007. These awards, presented in England, are judged by teachers who trial the entries in early childhood centres. This award is a guarantee that the music works well with teachers and children.

Building Character

Children grow in character through doing positive, hands-on activities. *Clean Up Time* nurtures this development in delightful new ways, strengthening positive attitudes and habits. This album, like several other UCA *Building Character* resources, compliments *The Virtues Project:* a fresh, positive approach to bringing out the best in us all. The *Clean Up Time* songs help strengthen the following virtues in children:

- CleanlinessHelpfulness
- OrderlinessRespect
- Responsibility
 Joyfulness

When it's Time to Tidy Up ...

Sing along as you tidy up and the mess will disappear in no time! Teachers in many early childhood centres play *Clean Up Time* routinely enthusing children to tidy up. It is fun to spontaneously sing along or to play as background 'clean-up' music at preschool or home.

Acknowledging Children's Efforts

Teachers & parents! Acknowledge children: catch them in the act of practising a virtue. The most effective results are when praise or acknowledgement is *specifically* related to a virtue the child is exhibiting. For example, "That was responsible of you, wiping up that spilt paint!", is better than saying "Good boy." Children respond when adults are thoughtful, observant and sincere. Be attentive to how children relate to the *Clean Up Time* songs and acknowledge them accordingly in a relaxed way.

Versions of this Album

Clean Up Time has been released in two versions. This 13 page book of Activity Notes covers both versions:

- 1. Clean Up Time an English-only version, and
- 2. Clean Up Time ~ Te Wa Whakapai in English & Maori

On our website you will find:

* More Building Character resources

* Our full Activity Range

*Free Activity Notes for many albums

*Sound-clips *Articles of interest

* Links to Music Download sites

* Store Finder with Google maps www.ucamusic.com



For your reference, this document totals 13 pages.

Building Character Activity Notes for *Clean Up Time / Te Wa Whakapai*Available free, courtesy of Universal Children's Audio, award-winning children's music. Copyright © 2007 Universal Children's Audio.

Visit our web site for more fun activities, music samples, and free downloads: **www.ucamusic.com** email: **info@ucamusic.com**







by Radha Sahar

Verse1 It's clean up time, clean up time x3 Get down! Clean up! Right now!

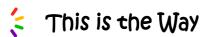
Verse 2 Helping is fun, you will see Now you are in the helping family Helping is good for you and me Get down! Clean up! Right now!

Activity Notes

Sing along as you clean up. Try dancing along too! As a fun dramatic exercise, you and the children can also relate your singing to various activities, as if the whole scene were a stage musical. In the instrumental sections, feel free to make up new words pertinent to your situation – e.g. 'Sweeping is fun, you will see ...'

Building Character: Cleanliness, Helpfulness

Track 2



words by Radha Sahar

Verse 1 This is the way we pick up the toys at clean up time
Verse 2 This is the way we sweep the floor at clean up time
Verse 3 This is the way we wash the dishes at clean up time
Verse 4 This is the way we tidy the books at clean up time
Verse 5 This is the way we wipe up the paint at clean up time
Verse 6 This is the way we tidy the shelves at clean up time



Activity Notes

Children love the familiar 'here we go round the mulberry bush' melody, so they easily can sing along with this song. Either play the track in the background as you tidy up or sing the song any time as an action song, miming the various activities as you go. That way the song can also be sung as a 'sit-song' reinforcing the whole idea in children's minds.

Building Character: Orderliness, Cleanliness

Building Character Activity Notes for Clean Up Time / Te Wa Whakapai

Page, 3







by Radha Sahar

Verse 1 Clean up! Put things away; everything tidy, back in place

Look how fast we work!

Chorus Tidying up is fun today as we're putting all our things away

Clear up the mess and shout 'hooray!' See our happy, smiling faces! Well done!

Repeat Verse 1 - Chorus - then verse 1 again

Activity Notes

Play the song in the background or sing along as you tidy up. Children enjoy shouting, 'hooray', rewarding themselves as they make progress with the mess. Make 'smiley faces' with the children, pointing to the corners of your mouth as you all smile in a dramatic way. During the instrumental sections, comment enthusiastically on everyone's progress. For example, "All the books are on the shelf – well done Sarah!" or, "Great orderliness Zac - all the blocks packed so neatly away!"

Building Character: Orderliness, Joyfulness

Track 4



Helpful Humpty

new words by Radha Sahar

Verse1 Humpty Dumpty sat on the wall. Humpty Dumpty had a great fall ...
Someone helpful I can guess, will pick up humpty and clean up the mess
Who's been practising helpfulness? (me!)

Verse 2 You are being helpful today, now pick our Humpty up again (thank you) You are helping me to learn that cleaning up the mess is fun!

Verse 3 Imagine Humpty is there when you ask, helping out with every task When you help, Humpty helps you to be a helpful humpty too!

Activity Notes

This music game is great for acknowledging the efforts children make during the day. All the children will want a turn so choose all the children over a period of time. Children take turns to place a soft toy 'humpty' on their heads – one child each time the song is sung. The child lets the toy fall, (the fun part!), then an adult helps another child, naming what the child *did* that was helpful.

Building Character: Helpfulness

Building Character Activity Notes for Clean Up Time / Te Wa Whakapai

Page, 4







Helping You is Helping Me

by Radha Sahar

Chorus Helping you is helping me – a win, win situation x2

Verse 1 I want to help. What can I do to be of service just like you? Feeling useful, being on call, playing a special part in it all

Verse 2 Now Humpty helpful every day, helping in a real fun way And if the wall gets bored a lot, Humpty helps by sitting on top!

Repeat Chorus, then Verse 1, then half the chorus to conclude

Activity Notes

This song follows *Helpful Humpty* via a humorous reference in verse two. Learn the chorus so you can chant it with the children in spontaneous situations.

Look out for other situations to acknowledge children being of service. For example, "That was a good service you did passing the plate around to everybody," and, "I see you were being of service for everyone when you cleared the dirty leaves out of the water-play trough."


Building Character: Helpfulness, Service

Virtues Acknowledgement Examples

Preschoolers mainly learn through the five senses and through direct experience. Trying to 'teach' abstract concepts such as peace, respect etc, can only be done successfully through children experiencing situations many times where virtues are directly 'named' while the children are practising them. Here are some examples:

"I see your cleanliness keeping the play-dough on the table, and you washed your hands afterwards too!"

"I see you respect the boundaries by putting the rubbish in the bin. Well done"









So Orderly this Morning

words by Radha Sahar

Verse 1	This is the way we tidy up, tidy up, tidy up, so orderly this morning
Refrain	Everything has got a place - Let's create a harmonious space!
Verse 2	This is the way we make the bed, straighten the covers, tuck them in This is the way we make the bed so orderly this morning
Chorus	Everybody tidy up, tidy up, tidy up. Everybody tidy up so orderly this morning \dots $\textit{Refrain}$
Verse 3	This is the way we tidy our room, toys away, clothes away This is the way we tidy our room so orderly this morning Chorus, Refrain
Verse 4	This is the way we sort our things, this one here, that one there This is the way we sort our things so orderly this morning
Verse 5	This is the way we do the recycling, glass in there, plastic here This is the way we do the recycling, orderly this morning <i>Chorus, refrain</i>
Verse 6	This is the way we put things in place, pile for this, shelf for that This is the way we put things in place so orderly this morning
Verse 7	What fun it is to tidy up, tidy up, tidy up! What fun it is to tidy up so orderly this morning! Refrain

Activity Notes

This is another action song to the popular 'Mulberry Bush tune. This time we focus on how we clean up at home, learning more specifically what *orderliness* is. Encourage children to add their own verses as they work.

Learning can also be strengthened through songs and games such as this one, where once again, children are relating to the abstract idea through a *concrete* activity such as the physical actions that go with the music.

Building Character: Orderliness, Responsibility









Babies or Big Kids?

by Radha Sahar

Verse 1 Babies always make a mess, make a mess, make a mess Babies always make a mess and they never clean it up!

Verse 2 Big kids sometimes make a mess, make a mess, make a mess Big kids sometimes make a mess and they know how to clean it up!

And that's the difference between babies and big kids!

Activity Notes

This little poem encourages young children to feel big and make 'big' – i.e. responsible – choices. Chant the poem for fun or enjoy it with the children as the *Clean Up Time* CD plays in the background while children tidy.

Building Character: Responsibility, Idealism

Find more Building Character activity resources on our website:

www.ucamusic.com

Track 8



by Leyroy Anderson

An Instrumental Track, where *The Syncopated Clock* melody is interwoven with the *Lili Marlene* melody.

Activity Notes

We included this track, with it's relation to time, as a relaxed instrumental track to accompany us as we work. Being a combination of two well known melodies, you might like to tell the children which section is about a clock. Children can imagine the syncopated clock is timing them at their tasks.

Building Character: Truthfulness, Loyalty, Reliability, Trustworthiness

Building Character Activity Notes for Clean Up Time / Te Wa Whakapai

Page. 7







words by Radha Sahar

Verse 1	I am healthy and I know it and I wash my hands	x2
	I'm a happy human bean being healthy and clear	า
	I am healthy and I know it and I wash my hands	


Verse 2 I am healthy and I know it and I clean my teeth ...

Refrain My body belongs to me. I want to stay healthy and strong That's the way to be. Everybody sing along!

Verse 3 I am healthy and I know it and I blow my nose ...

Instrumental Verse

Verse 4 I am healthy and I know it and I eat my veggies ...



Activity Notes

New words for a popular melody. Add your own verses in real life situations, or just clap and sing along.

Building Character: Cleanliness, Respect

Track 10



Wash Our Hands

by Radha Sahar

Verse 1 Wash, wash, wash our hands, time to wash our hands
Soap, water, turn on the tap, time to wash our hands
Scrub, scrub, swish and rinse, no more dirt to see
Shake them, dry them, take a look – now they're super clean!

Activity Notes

This personal hygiene song was composed especially to encourage children to wash their hands. Sing it before eating, after going to the toilet, or cleaning up etc. It's also a good motivator to sing with the children as you guide them towards the bathroom.

Building Character: Cleanliness

Building Character Activity Notes for Clean Up Time / Te Wa Whakapai

Page. 8







by Radha Sahar

Chorus Bubbles, bubbles, bubbles

Floating up to the sky, floating down to the ground

Verse 2 Bubbly soap, slippery, and shiny. Bubbly hands – clean me! ... Chorus

Verse 3 Washing-up liquid sloshes and slishes. Bubbly hands, clean dishes! ... Chorus


Verse 4 Bubbly tables, benches and floors

What fun it is when we're doing our chores ... Chorus

Activity Notes

Young children love playing with bubbles, so this enjoyment can be called upon at clean up time. The song can also be sung when they are enjoying water-play or bubble-blowing activities.

Building Character: Cleanliness, Joyfulness



Find more *Singing & Fun* resources on our website: www.ucamusic.com







by Radha Sahar

- Verse 1 Swish, swish, swish, I'm a washing machine, washing machine, washing machine Swish, swish, I'm a washing machine. Do the agitator twist
- Verse 2 Open up my lid and put the clothes in, put the clothes in, put the clothes in, Open up my lid and put the clothes in. Do the agitator twist
- Verse 3 Pour in the powder, sprinkle it round, sprinkle it round, sprinkle it round Pour in the powder, sprinkle it round. Do the agitator twist
- Verse 4 Close my lid, pull the button to start, button to start, button to start Close my lid, pull the button to start. Do the agitator twist
- Verse 5 Wash and rinse and spin it around, spin it around, spin it around Wash and rinse and spin it around. Do the agitator twist
- Refrain Drain the water out of the hose. Take out the clothes. Dry the clothes Wear the clothes oh no! they're dirty again ... Repeat Verse 1

Activity Notes

This is a highly successful, full-body action song. Children and parents love dancing the twist in verse one, miming the successive activities. Finish with dancing the twist again as you repeat verse one to conclude. Comments like, 'great for slimming the hips' get mothers joining in with enthusiasm.'

Building Character: Cleanliness, Joyfulness

Track 13



by Radha Sahar

Instrumental

Activity Notes

Instrumental music creates space for imagination. Clean up to the music or make up some words as you go. On the English-only version, we finish at this point in the album with the instrumental version of the opening track *Clean Up Time*. Have fun!





Te Wa Whakapai Maori Section

To accompany the Bi-lingual, New Zealand version of this album



These are the same songs as the English section, only in Maori. In order:

Track 14. Te Wa Whakapai (Clean Up Time)

Track 15. Ka Penei te Ahua (This is the Way)

Track 16. He Pepi, He Tamariki Ranei (Babies or Big Kids?)

Track 17. Horoia O Ringa (Wash Our Hands),

Track 18. Te Wa whakapai Whakatanginga (Instrumental of Clean Up Time)

Track 14



Translation: Doc Ferris

Verse 1 Aue! Te paruparu hoki

Ko te wa whakapai, Ko te wa whakapai, ko te wa whakapai

E heke! Whakapai! inaenei!

Verse 2 Kei mau te whanau maanaki, Kei mau te whanau maanaki Kei mau te whanau maanaki. E heke! Whakapai inaenei!

Activity Notes

Sing along as you clean up. Try dancing along too! As a fun dramatic exercise, you and the children can also relate your singing to various activities, as if the whole scene were a stage musical. In the instrumental sections, feel free to make up new words pertinent to your situation – e.g. 'Sweeping is fun, you will see ...'

Building Character: Cleanliness, Helpfulness

Building Character Activity Notes for Clean Up Time / Te Wa Whakapai

Page. 11







Translation; Doc Ferris

- Verse 1 Ka penei te ahua rarautia ngä kaupeka, kaupeka Ka penei te ahua rarautia, ngä kaupeka a te wa whakapai
- Verse 2 Ka penei te ahua tahitahi, tahitahi te papa Ka penei te ahua tahitahi, te papa a te wa whakapai
- Verse 3 Ka penei te ahua horoi, ngä rihi, ngä rihi Ka penei te ahua horoi, ngä rihi a te wa whakapai
- Verse 4 Ka penei te ahua whakapai, ngä pukapuka, pukapuka Ka penei te ahua whakapai, ngä pukapuka a te wa whakapai
- Verse 5 Ka penai te ahua ukuia, ukuia te peita Ka penei te ahua ukuia, te peita a te wa whakapai
- Verse 6 Ka penei te ahua whakapai, ngä tärenga, tärenga Ka penei te ahua whakapai, ngä tärenga a te wa whakapai

Activity Notes

Children love the familiar 'here we go round the mulberry bush' melody, so they easily can sing along with this song. Either play the track in the background as you tidy up, or sing the song any time as an action song, miming the various activities as you go. That way the song can also be sung as a 'sit-song' reinforcing the whole idea in children's minds.

Building Character: Whaka-tikatika, Nohoma

Find more Building Character activity resources on our website:

www.ucamusic.com









He Pepe He Tamariki Ranei?

Translation: Doc Ferris

Verse 1 Na nga pepe i whakaporohe pumau, porohe, porohe Na nga pepe i whakaporohe pumau. E kore rawa ratau e whakapai

Verse 2 Na, nga tamariki i whakaporohe i etahi wa - porohe, porohe Na nga tamariki i whakaporohe i etahi wa Kei te mohio ratau i te whakapai. Koe ana te rerekêtanga mo nga pepe, me nga tamariki!

Activity Notes

This little poem encourages young children to feel big and make 'big' – i.e. responsible – choices. Chant the poem for fun or enjoy it with the children as the Clean Up Time CD plays in the background while children tidy.

Building Character: Kawe-nga, Whakaaro Rangatira

Track 17



Horoia O Ringa

Translation: Lester Mohi

Verse Horoia o ringa, me horoia o ringa x2 Horoia o ringa, te hopi me te wai Horoia te parupaaru. Aue – tino pai!

Activity Notes

This personal hygiene song was composed especially to encourage children to wash their hands. Sing it before eating, after going to the toilet, or cleaning up etc. It's also a good motivator to sing with the children as you guide them towards the bathroom.

Building Character: Nohoma

Track 18



by Radha Sahar

We close with the instrumental version of *Te Wa Whakapai (Clean Up Time)*

Building Character Activity Notes for Clean Up Time / Te Wa Whakapai

Page, 13